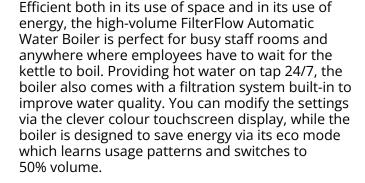


LINCAT FILTERFLOW COUNTER-TOP AUTOMATIC FILL WATER BOILER - W 250 MM - 6.0 KW

MODEL: EB6FX







PRODUCT OPTIONS AND ACCESSORIES

- DP10 DESCALER POWDER
- BR56 EB6FX WALL BRACKET
- FC04 EBFX WATER FILTER FROM 2015
- EBHF01 Lincat EB Hands Free Tap Adaptor

PRODUCT FEATURES

- For high volume requirements
- Narrow 250mm footprint saves valuable counter space without compromising capacity or performance
- Built-in water filtration system improves water quality and reduces scale build-up. High volume, easy change FilterFlow cartridge
- Easily operated from a large, colour touchscreen display. Menu navigation is quick and easy with the temperature and timer simple to adjust
- Eco setting reduces the volume of boiling water by 50% for quieter periods. The intelligent predictive eco setting learns usage patterns and switches between eco mode and standard mode to deliver the required hot water output in the most economical way
- 7-day timer allows the boiler to be programmed to switch off overnight or at weekends to conserve energy
- Enhanced diagnostics identify possible causes. The on screen diagnostic information will enable the engineer to identify the parts needed and repair your water boiler at first visit







LINCAT FILTERFLOW COUNTER-TOP AUTOMATIC FILL WATER BOILER - W 250 MM - 6.0 KW

MODEL: EB6FX

WEIGHTS & DIMENSIONS	
Width	250 mil
Depth	525 mil
Height	685 mil
Weight	16 kg

SHIPPING DETAILS	
Ship Width	78.5 cm
Ship Depth	36.6 cm
Ship Height	53 cm
Ship Weight	17.6 kg
Number of Shipment Parcels	1
Shipping Origin Zip Code	LN6 3QZ, UNITED KINGDOM
Quick Ship Product	No
Returnable Item	No

PRODUCT CERTIFICATIONS



ENERGY SPECS		
Primary Energy Source Type	Electricity	Number of Electrical Conductor Wires
Electrical Amps	26	Electrical Connection Type
Electrical Voltage	230 volts	Electrical Plug Type
Electrical Watts	6000	Number of Electrical Plugs
Electrical Phase	Single	Dedicated Circuit Required
Kilowatts	6 kW	Energy Saving

ADDITIONAL SPECIFICATIONS			
Capacity Volume	22	Internal Filter	Yes
Control Type	Electronic	Rapid Draw Off Hot	18
Dispense Actuation Method	Lever	Rapid Draw Off Hot Cups	90 C
Drip Pan	Yes	Temperature Maximum	98 °C
Hourly Hot Water Output	60	Temperature Minimum	70 °C
Hourly Number of Hot Cups	300		

BIDDING SPECIFICATIONS

Bidding Specifications Not Available.

Lincat reserves the right to modify specifications or discontinue models without incurring obligation. Dimensions nominal.

Document Auto-Generated January 23, 2024

Direct Hardwired Hardwired Not Applicable

> No Yes

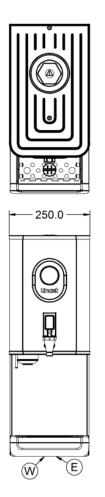


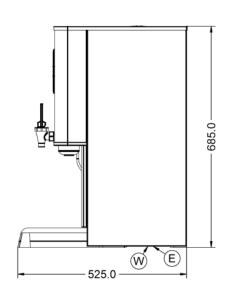




MODEL: EB6FX

TECHNICAL DRAWING





Lincat reserves the right to modify specifications or discontinue models without incurring obligation. Dimensions nominal.