

# LINCAT SILVERLINK ELECTRIC COUNTER-TOP GRIDDLE - TWIN ZONE - HALF-RIBBED PLATE - W 600 MM - 4.0 KW

## **MODEL:** GS6/TR



Whether you're cooking eggs, bacon, burgers or vegetables, the versatile Silverlink 600 Electric Griddle won't let you down. It comes with two separately controlled heat zones which give you the option of operating either zone independently to provide a smaller cooking area during quiet periods as well as offering versatility when cooking two separate meals simultaneously. The griddle also offers the flexibility of a half smooth, half ribbed plate to give attractive branding lines to your food whilst also being able to cook eggs on the smooth half of the plate. It's perfect for cafes, pubs and restaurants.

**SILVERLINK 600** 

### PRODUCT OPTIONS AND ACCESSORIES

 SB6 600 GRIDDLE SPLASHBCC6 Lincat Silverlink 600 Free-standing Ambient Open-Top Pedestal with Doors - W 600 mmCN6 Lincat Silverlink 600 Free-standing Ambient Open-Top Pedestal without Doors - W 600 mmSLS6 Lincat Silverlink 600 Free-standing Floor Stand - for units W 600 mmHC6 Lincat Silverlink 600 Free-standing Heated Open-Top Pedestal with Doors - W 600 mm - 0.5 kWHCL6 Lincat Silverlink 600 Free-standing Heated Pedestal with Legs and Doors - W 600 mm - 0.5 kW

### **PRODUCT FEATURES**

- Flexibility of a half smooth, half ribbed plate to give attractive branding lines to your food whilst being able to cook eggs on the smooth half of the plate
- Two separately controlled heat zones give you the option of operating either zone independently to provide a smaller cooking area during quiet periods as well as offering versatility when cooking two separate meals simultaneously
- Hard wearing 12 mm think machined steel plate providing even heat distribution and excellent heat retention
- Thermostatically controlled to give accurate temperatures during the cooking process for consistent results
- Removable front drainer drawer which also makes for easy cleaning.
   Ideal for busy establishments
- The plate is fully welded into the frame to prevent leaks and places where food and carbon can build up







## LINCAT SILVERLINK ELECTRIC COUNTER-TOP GRIDDLE - TWIN **ZONE - HALF-RIBBED PLATE - W 600 MM - 4.0 KW**

## **MODEL: GS6/TR**

WEIGHTS & DIMENSIONS	
Width	600 mil
Depth	620 mil
Height	330 mil
Weight	40 kg

SHIPPING DETAILS	
Ship Width	70 cm
Ship Depth	70 cm
Ship Height	63.5 cm
Ship Weight	44 kg
Number of Shipment Parcels	1
Shipping Origin Zip Code	LN6 3QZ, UNITED KINGDOM
Quick Ship Product	No
Returnable Item	No

### **PRODUCT CERTIFICATIONS**



ENERGY SPECS	
Primary Energy Source Type	Electricity
Electrical Amps	Single Phase 17.4/Three Phase L1=8.7; L2=8.7; L3=N/A
Electrical Voltage	230 volts/400 volts
Electrical Watts	4000
Electrical Phase	Single, Three

Kilowatts	4 kW
Number of Electrical Conductor Wires	1_
Electrical Plug Type	Hardwired
Number of Electrical Plugs	Not Applicable
Dedicated Circuit Required	Yes
Energy Saving	No

ADDITIONAL SPECIFICATIONS	
Control Type	Rotary Control Knob
Cooking Area Plate Depth	405 mm
Cooking Area Plate Width	562 mm
Cooking Plate Finish Material Type	Grooved Steel
Legs or Casters	Not Applicable
Lower Platen Surface Type (multi-select)	Smooth and Grooved
Number Of Controls	2

Number of Heating Zones	2
Plate Shape	Rectangle
Plate Thickness	12 mm
Temperature Maximum	250 °C
Temperature Minimum	50 °C
Thermostat Element Location	Under Plate Mount

Lincat reserves the right to modify specifications or discontinue models without incurring obligation. Dimensions nominal.

Document Auto-Generated January 23, 2024





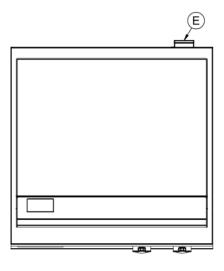
## LINCAT SILVERLINK ELECTRIC COUNTER-TOP GRIDDLE - TWIN **ZONE - HALF-RIBBED PLATE - W 600 MM - 4.0 KW**

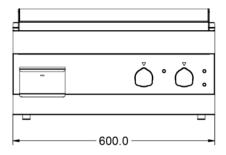
**MODEL: GS6/TR** 

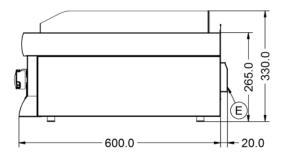
### **BIDDING SPECIFICATIONS**

Bidding Specifications Not Available.

### **TECHNICAL DRAWING**







Lincat reserves the right to modify specifications or discontinue models without incurring obligation. Dimensions nominal.

Document Auto-Generated January 23, 2024

