

LINCAT SILVERLINK ELECTRIC COUNTER-TOP GRIDDLE - HALF-RIBBED PLATE - W 750 MM - 6.0 KW

MODEL: GS7/R



The Silverlink 600 Electric Griddle is a reliable choice for cooking eggs, bacon, burgers, or vegetables. Featuring a robust 12 mm thick steel plate, it ensures even heat distribution and excellent retention. With two independently controlled heat zones, you can choose to operate one zone during quiet times. The griddle's half smooth, half ribbed plate adds versatility, creating attractive branding lines on food and allowing for egg cooking on the smooth surface. Ideal for cafes, pubs, and restaurants, its thermostatic control ensures accurate temperatures, delivering consistent and delicious results every time.

SILVERLINK 600

PRODUCT OPTIONS AND ACCESSORIES

- SB7 750 GRIDDLE SPLASHB
- CC7 Lincat Silverlink 600 Free-standing Ambient Open-Top Pedestal with Doors - W 750 mm
- CN7 Lincat Silverlink 600 Free-standing Ambient Open-Top Pedestal without Doors - W 750 mm
- SLS7 Lincat Silverlink 600 Free-standing Floor Stand for units W 750 mm
- HC7 Lincat Silverlink 600 Free-standing Heated Open-Top Pedestal with Doors - W 750 mm - 0.5 kW
- HCL7 Lincat Silverlink 600 Free-standing Heated Pedestal with Legs and Doors - W 750 mm - 0.75 kW

PRODUCT FEATURES

- Flexibility of a half smooth, half ribbed plate to give attractive branding lines to your food whilst being able to cook eggs on the smooth half of the plate
- Two separately controlled heat zones give you the option of operating either zone independently to provide a smaller cooking area during quiet periods as well as offering versatility when cooking two separate meals simultaneously
- Hard wearing 12 mm think machined steel plate providing even heat distribution and excellent heat retention
- Thermostatically controlled to give accurate temperatures during the cooking process for consistent results
- Removable front drainer drawer which also makes for easy cleaning.
 Ideal for busy establishments
- The plate is fully welded into the frame to prevent leaks and places where food and carbon can build up







LINCAT SILVERLINK ELECTRIC COUNTER-TOP GRIDDLE - HALF-RIBBED PLATE - W 750 MM - 6.0 KW

MODEL: GS7/R

WEIGHTS & DIMENSIONS	
Width	750 mil
Depth	620 mil
Height	330 mil
Weight	49.2 kg

SHIPPING DETAILS	
Ship Width	80 cm
Ship Depth	100 cm
Ship Height	63.5 cm
Ship Weight	60 kg
Number of Shipment Parcels	1
Shipping Origin Zip Code	LN6 3QZ, UNITED KINGDOM
Quick Ship Product	No
Returnable Item	No

PRODUCT CERTIFICATIONS



ENERGY SPECS	
Primary Energy Source Type	Electricity
Electrical Amps	Single Phase 26.1/Three Phase L1=13.0; L2=13.0; L3=N/A
Electrical Voltage	230 volts/400 volts
Electrical Watts	6000
Electrical Phase	Single, Three
Kilowatts	6 kW

Number of Electrical Conductor Wires	11_
Electrical Connection Type	Direct Hardwired
Electrical Plug Type	Not Applicable
Number of Electrical Plugs	Not Applicable
Dedicated Circuit Required	Yes
Energy Saving	No

ADDITIONAL SPECIFICATIONS	
Control Type	Rotary Control Knob
Cooking Area Plate Depth	405 mm
Cooking Area Plate Width	712 mm
Cooking Plate Finish Material Type	Grooved Steel
Food Production Rate	190 x 115g [4oz] burg- ers [frozen] per hour
Legs or Casters	Not Applicable
Lower Platen Surface Type (multi-select)	Smooth and Grooved

Number Of Controls	2
Number of Heating Zones	2
Plate Shape	Rectangle
Plate Thickness	12 mm
Temperature Maximum	250 °C
Temperature Minimum	50 °C
Thermostat Element Location	Under Plate Mount

Lincat reserves the right to modify specifications or discontinue models without incurring obligation. Dimensions nominal.

Document Auto-Generated January 23, 2024





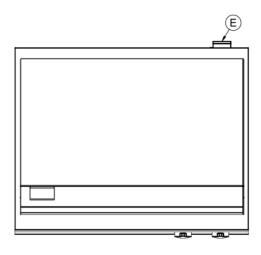
LINCAT SILVERLINK ELECTRIC COUNTER-TOP GRIDDLE - HALF-RIBBED PLATE - W 750 MM - 6.0 KW

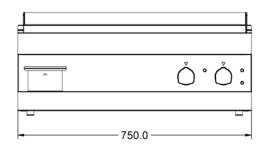
MODEL: GS7/R

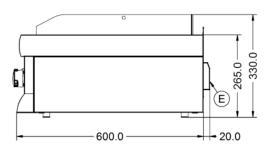
BIDDING SPECIFICATIONS

Bidding Specifications Not Available.

TECHNICAL DRAWING







Lincat reserves the right to modify specifications or discontinue models without incurring obligation. Dimensions nominal.

Document Auto-Generated January 23, 2024

